

# Idecision Module Overviews





Personal, Social, Health & Economic Education

# Module - Keeping/Staying Safe (5-8)

Our *Keeping/Staying Safe* module offers the opportunity to help children identify potential dangers in different environments, including dangerous gases, harmful sun-rays, etc.

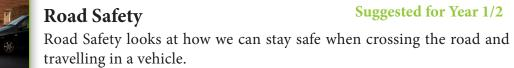
Throughout this module, students will learn the rules for and practise simple ways of keeping safe and finding help.

The knowledge gained throughout this module will support students in acquiring the skills and vocabulary to help maintain their personal safety now and in the future.

Suggested order of delivery
Assessment Guide - Baseline
Topic - Road Safety
Topic - Tying Shoelaces
Topic - Staying Safe
Topic - Leaning Out of Windows
Assessment Guide - Summative

#### Topics within this module







#### **Tying Shoelaces**

#### Suggested for Year 1/2

Tying Shoelaces looks at how we can prevent accidents that are often caused when rushing around.



#### **Staying Safe**

#### Suggested for Year 2/3

Staying Safe looks at the dangers of venturing off with people we don't know very well.



## Leaning Out of Windows

#### Suggested for Year 2/3

Leaning Out of Windows looks at the risk of falling from heights and the various dangers we may find in our homes and communities.

## Module - Keeping/Staying Safe (8-11)

Building on our 5-8 *Keeping/Staying Safe* module, this module continues to support students in identifying ways of keeping themselves and others safe.

Students will deepen their understanding of the impact and consequences that can happen as a result of their actions, exploring areas such as peer pressure.

Students will have the opportunity to create their own documentaries, learn how to risk assess, recognise danger and warning signs, and further their understanding of the dangers that surround them.

Suggested order of delivery		<ul><li>Assessment Guide - Baseline</li><li>Topic - Cycle Safety</li></ul>	
KEEPING/STAYING SAFE	-	<ul> <li>Topic - Water Safety</li> <li>Discussion Videos</li> </ul>	

#### Topics within this module



#### **Cycle Safety**

#### Suggested for Year 4

Cycle Safety looks at distractions on the road and how our actions can cause others harm.



Peer PressureSuggested for Year 5This video looks at how we can be influenced and pressured to make unsafe choices.



#### Water Safety

#### Suggested for Year 6

Water Safety explores the topic of trespassing and the dangers of swimming in open or unknown waters.

#### Additional discussion videos



#### Children's and Adults' Views

#### **Suggested for Year 5**

Within the online portal, you will also find two short videos in which children and adults share their views on staying safe.





During our *Keeping/Staying Healthy* module, children will learn that food is needed for bodily health and growth, and will be able to identify what types of food are positive choices.

Students will also explore and practise simple personal cleanliness routines such as washing their hands. This will enable them to begin to understand that some diseases are infectious, and that transmission may be reduced when simple hand washing routines are introduced.

This module also helps children to know, understand, and explore simple safety rules related to medicinal drugs.



#### Topics within this module



#### **Healthy Eating**

#### Suggested for Year 1/2

Healthy Eating looks at how we can make healthy food choices and what might happen if we choose to eat too much unhealthy food.



#### Washing Hands

#### Suggested for Year 1/2

Suggested for Year 2/3

Suggested for Year 2/3

This module looks at why we should wash our hands and the potential consequences of not doing so.



#### **Brushing Teeth**

This module looks at why we should brush our teeth and the potential consequences of not doing so often enough.



#### Medicine

This module looks at why we take medicine and the dangers of taking it without a trusted adult's permission and supervision.

# Module - Keeping/Staying Healthy (8-11)

Building on our 5-8 *Keeping/Staying Healthy* module, this module encourages children to research and gain more knowledge about healthy and unhealthy food choices.

Once children have researched how our bodies are affected by our food choices, they will then progress on to healthy lifestyle choices, and will learn about the ways smoking and alcohol can affect our bodies.

The activities encourage children to create balanced diets and to become food detectives. They will also have the opportunity to explore how we can stay healthy and the potential dangers of experimenting with cigarettes and alcohol.



- **Topic** *Healthy Living*
- **Topic** Smoking
- Topic Alcohol
- Discussion Videos
- Assessment Guide Summative



#### Topics within this module



of delivery

#### **Healthy Living**

#### Suggested for Year 4

Healthy Living looks at how certain types of food can affect our performance in a sports event.



#### Smoking

#### **Suggested for Year 5**

Smoking explores how someone can be pressured in to smoking.



#### Alcohol

#### Suggested for Year 6

This video explores the dangers of alcohol and how people can be affected by alcohol in different ways.

#### Additional discussion videos ———



## Children's and Adults' Views

Suggested for Year 5

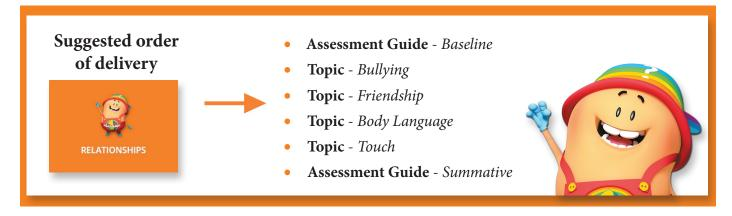
Within the online portal, you will also find two short videos in which children and adults share their views on staying healthy.

## Module - Relationships (5-8)

The *Relationships* module helps children to explore and understand a range of feelings, how feelings can be communicated without words, and the importance of caring about other people's feelings.

The topics in this module help students to understand situations from another person's point of view.

Children will explore different types of relationships and from this they will gain an understanding of healthy and unhealthy relationships. They will also learn how to seek help and support if they feel uncomfortable in a relationship.



#### Topics within this module





#### Suggested for Year 1/2

Bullying looks at how our actions and words can affect others, and it enables students to explore kind and positive behaviours.



#### Friendship

#### Suggested for Year 1/2

Suggested for Year 2/3

Suggested for Year 2/3

Friendship looks at how we behave with our friends and how these behaviours can affect others.



#### **Body Language**

Body Language looks at recognising how other people may be feeling and allows students to explore the different ways we can express our emotions.



#### Touch


Touch looks at appropriate and inappropriate touch and enables students to explore who they can talk to if they feel uncomfortable in a relationship.

## Module - Growing and Changing (8-11)

Our Growing and Changing module covers the expected statutory content for SRE.

Within this module, children will have the opportunity to look at how we change and grow, including how we grow at different rates.

Following on from our 5-8 module *Relationships*, students will continue to look at healthy and unhealthy relationships and will be provided with information on how to seek help if they feel worried or scared about a particular relationship they have with someone. This module also includes informative animations on puberty and conception.



- **Topic** *Relationships*
- Topic Puberty
- **Topic** Conception
- Discussion Videos
- Assessment Guide Summative



#### Topics within this module



of delivery

GROWING AND CHANGING

#### Appropriate Touch (Relationships)

#### Suggested for Year 4

Appropriate Touch explores the difficult subject of how relationships can be unhealthy or uncomfortable.



#### Puberty

#### **Suggested for Year 5**

Puberty is a short animated video that looks at the different changes boys and girls go through during puberty. Unlike the other videos, there are no alternative endings.



#### Conception

#### Suggested for Year 6

Conception is a short animated video that looks at how a baby is conceived and the various stages of pregnancy. Unlike the other videos, there are no alternative endings.

#### Additional discussion videos -



## Children's and Adult's Views

#### **Suggested for Year 5**

Within the online portal, you will also find two short videos in which children and adults share their views on relationships.

# Module - Being Responsible (5-8)

During our *Being Responsible* module, children will be able to identify what things they have learnt to do for themselves, what duties they are responsible for daily, and how this will change as they grow.

The topics offer children the opportunities to learn how they can help those around them and the importance of taking responsibility for their own actions. Children will also look at how they can set goals to improve their skills in an area of their choice.



#### Topics within this module



#### Practice Makes Perfect

#### Suggested for Year 1/2

Practice Makes Perfect looks at setting goals and developing skills and strategies to achieve those goals.



#### Water Spillage

#### Suggested for Year 1/2

Water Spillage looks at the different ways we can cause accidents and how we can prevent accidents from happening.



#### Helping Someone in Need

#### Suggested for Year 2/3

Helping Someone in Need looks at how we can help others at home and in the community and the risks of helping someone we don't know very well.



#### Stealing

#### Suggested for Year 2/3

Stealing looks at the differences between stealing and borrowing, and it enables students to identify emotions associated with losing a special possession.

## Module - Being Responsible (8-11)

Our 8-11 *Being Responsible* module helps children to develop a deeper understanding of being responsible for themselves and how their actions can affect those around them.

Throughout the topics, the children explore a range of situations that they may face now and in the future, which helps them to gain an understanding of how behaviour can be considerate, sensible, and responsible.

Students will also have the opportunity to create their own documentaries to teach younger students about being responsible.

# Suggested order of delivery Assessment Guide - Baseline Topic - Coming Home on Time Topic - Looking Out for Others Topic - Stealing Discussion Videos Assessment Guide - Summative

#### Topics within this module



Coming Home on TimeSuggested for Year 4Coming Home on Time looks at rules and guidelines children may have<br/>to follow.



# Looking Out for OthersSuggested for Year 5Looking Out for Others looks at the responsibility we have if we witness<br/>someone being bullied.



#### Stealing

Suggested for Year 6

Stealing explores the topic of taking something from a family member without asking.

#### Additional discussion videos



## Children's Views and Adults' Views

Suggested for Year 5

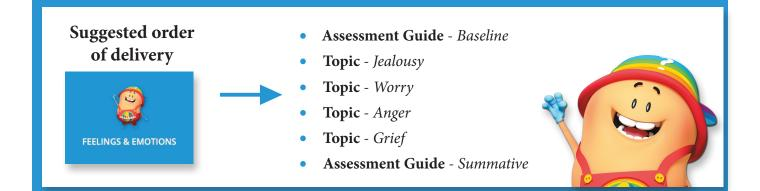
Within the online portal, you will also find two short videos in which children and adults share their views on being responsible.

# Module - Feelings and Emotions (5-8)

Our Feelings and Emotions module supports teachers to explore mindfulness. Children have the opportunity to recognise and name a range of emotions and develop an understanding of their physical effects, distinguishing between those that feel pleasant and those that feel unpleasant or uncomfortable.

Students will acquire a range of strategies for managing unpleasant/uncomfortable emotions and be able to apply these in real-world scenarios.

This module also offers a range of relaxation recordings that can be used to help children manage their feelings.



#### Topics within this module



#### Jealousy

#### Suggested for Year 1/2

Suggested for Year 1/2

Jealousy emphasises the need to recognise our own strengths and those of the people around us, and teaches students to deal with feelings of jealousy.



#### Worry

#### Worry allows students to identify what they can do and who they can talk to if they feel worried about something.



#### Anger

#### Suggested for Year 2/3

Anger looks at the differences between healthy and unhealthy anger and enables students to identify ways they can manage their anger.



#### Grief

#### Suggested for Year 2/3

Grief looks at the different feelings we can experience when we lose someone or something we loved dearly, and enables students to identify ways they can cope when grieving.

## Module - Feelings and Emotions (8-11)

Building on our Feelings and Emotions module from our 5-8 portal, this module allows children to explore their own feelings further, as well as the feelings of those around them.

Within the topics, there are many opportunities to help students gain the skills to manage their emotions positively and to understand how and where to seek help if needed.

This module offers a range of relaxation recordings that can be used if required. Children can also create their own documentaries about feelings and emotions.



#### **Topics within this module**



#### Jealousy

#### **Suggested for Year 4**

This video looks at how the feeling of jealousy can arise when someone new is introduced to a friendship group.



#### Anger

**Suggested for Year 5** Anger looks at the ways in which we can manage our emotions when we are unable to do something we wanted.



#### Worry

#### Suggested for Year 6

This video looks at transition and the feelings a child can have when starting a new school.

#### Additional discussion videos



## Children's Views and Adults' Views

Suggested for Year 5

Within the online portal, you will also find two short videos in which children and adults share their views on feelings and emotions.

## Module - Computer Safety (5-8)

Our *Computer Safety* module helps children to understand the golden rules for staying safe online, how their online activity can affect others, and how to identify other positive and negative aspects of using technology.

Students will explore the potential outcomes for online bullying, sharing images, and making friends online with people who they do not know. They will also be introduced to a supporting network of helpful organisations.

This module includes a documentary about staying safe online.



#### Topics within this module



#### **Online Bullying**

#### Suggested for Year 1/2

Online Bullying looks at being kind and thoughtful online and in real life and allows students to explore what they can do if they feel bullied online.



#### **Image Sharing**

#### Suggested for Year 1/2

Image Sharing looks at the types of images we shouldn't share online and how quickly an image can be shared.



#### **Making Friends Online**

#### Suggested for Year 2/3

Making Friends Online looks at the steps we should take to keep ourselves safe and the dangers of meeting someone from the internet in real life.



#### Computer Safety Documentary

#### Suggested for Year 2/3

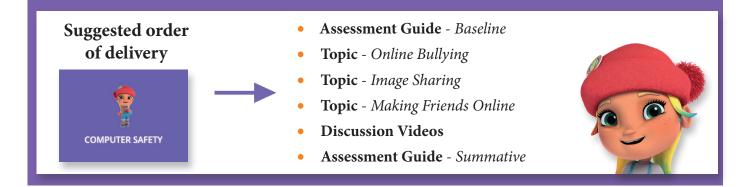
The Computer Safety Documentary recaps all of the learning points from the topics and allows students to identify more ways to keep themselves safe online.

## Module - Computer Safety (8-11)

Our 8-11 Computer Safety module offers the perfect opportunity for students to deepen their understanding of the negative and positive aspects of using computers and being online, including laws that have been created to protect us.

Throughout this module, children will gain the skills and knowledge to enable them to cope in the media generation. The video topics cover image sharing, online bullying, and making friends online.

Students will also have the opportunity to create their own documentaries on computer safety.



#### **Topics within this module**




#### **Suggested for Year 4**

Online Bullying looks at the actions we can take if we feel like we are being bullied online.



Suggested for Year 5 **Image Sharing** Image Sharing looks at how we can be pressured in to sending images and how to manage this.



Making Friends Online

#### Suggested for Year 6

Making Friends Online looks at the dangers of meeting people we have only spoken to online.

#### Additional discussion videos



# Children's Views and Adults' Views

Suggested for Year 5

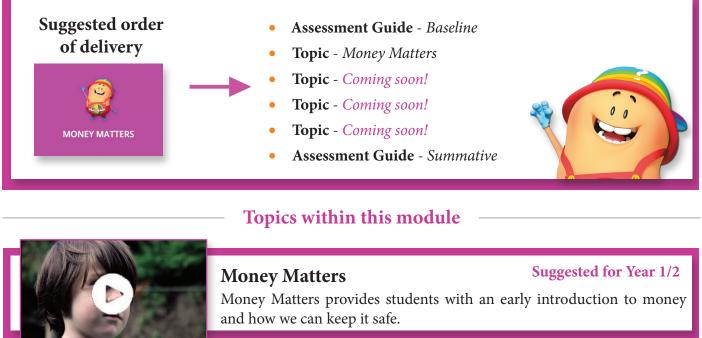
Within the online portal, you will also find two short videos in which children and adults share their views on computer safety.

## Module - Money Matters (5-8)

The *Money Matters* module allows students to explore the basic rules of saving money and the importance of keeping money safe.

This is one of our smaller modules within the 5-8 portal. However, within this module teachers will have the opportunity to link with the Nationwide education resources if they would like to explore this topic further.

To view the Nationwide resources, please visit: https://www.nationwideeducation.co.uk/search?themes13=numeracy-and-finance-skills&page=1



<b>Money Matters</b> Money Matters provides students with an early and how we can keep it safe.	<b>Suggested for Year 1/2</b> <i>introduction to money</i>
<b>Coming Soon!</b> We will be launching the rest of this module very	<b>Suggested for Year 1/2</b> y soon.
<b>Coming Soon!</b> We will be launching the rest of this module very	<b>Suggested for Year 2/3</b> y soon.
<b>Coming Soon!</b> We will be launching the rest of this module very	<b>Suggested for Year 2/3</b> y soon.

-

# Module - The Working World (8-11)

*The Working World* module supports children's understanding of the world around them, and introduces them to why and how we pay taxes and how these contribute to the services that look after us.

Students will gain an understanding of how they can contribute to their families and communities now and in the future.

Throughout the topics, students will explore many areas including enterprise skills, budgeting, and price comparisons.

Suggested order of delivery
Assessment Guide - Baseline
Topic - Chores at Home
Topic - Enterprise
Topic - In-App Purchases
Discussion Videos
Assessment Guide - Summative

#### Topics within this module



#### **Chores at Home**

#### **Suggested for Year 4**

Chores at Home explores the responsibilities that children may have now and in the future.



#### Enterprise

Suggested for Year 5

Enterprise looks at how children can help pay for items they would like.



#### **In-App Purchases**

#### Suggested for Year 6

In-App Purchases provides a subtle introduction to debt and looks at paying for items through apps or games.

#### Additional discussion videos



## Children's Views and Adults' Views

Suggested for Year 5

Within the online portal, you will also find two short videos in which children and adults share their views on the working world.



## Module - Hazard Watch (5-8)

## Please note: As this is one of our smaller modules, we have combined the assessment and lesson content in to one lesson guide.

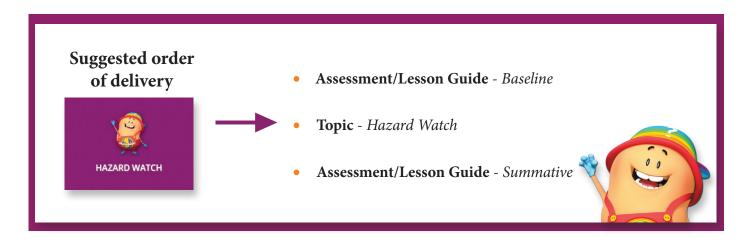
The *Hazard Watch* games are a fun way of exploring and identifying potential dangers in different environments.

This module can be used to compliment the Keeping/Staying Safe module or can be used as a standalone activity.

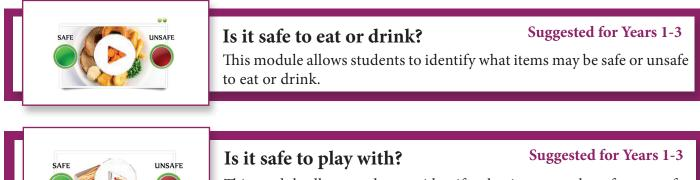
It is the nature of young children to explore the world around them, but their curiosity can often lead to serious injury.

Teaching children about hazardous items in a safe environment and supporting them in becoming safety detectives can help to prevent accidents. Each year, more than two million children under the age of 15 experience accidents in and around the home and are taken to accident and emergency units.

Learning about these dangers can potentially reduce curiosity. It is essential that children are introduced to the concept of risk assessing as early as possible.



#### Topics within this module



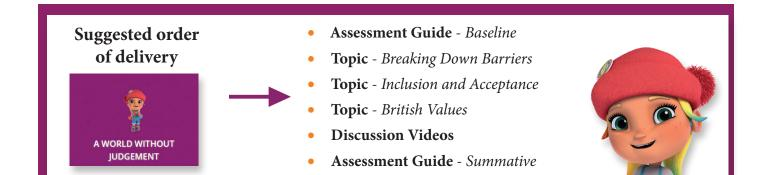
This module allows students to identify what items may be safe or unsafe to play with.

## Module - A World Without Judgement (8-11)

*A World Without Judgement* supports children in exploring and celebrating the diverse world in which we live. Students will have the opportunity to research British values and the laws that exist to protect us.

This module helps children to focus on people's strengths, celebrate differences, and understand that everyone has the right to live the life they choose as long as they are not hurting others.

The video topics look at discriminating against others due to disability, same sex marriage, and differences within religion.



#### Topics within this module



#### Breaking Down Barriers

#### Suggested for Year 4

Breaking down Barriers explores removing barriers and supporting those who have physical disabilities.



## Inclusion and Acceptance

Suggested for Year 5

Inclusion and Acceptance explores the topic of a child having same sex parents.



#### **British Values**

#### Suggested for Year 6

British Values looks at how we can be inclusive and ensure everyone's beliefs and needs are respected.

#### Additional discussion videos



## Children's Views and Adults' Views

Suggested for Year 5

Within the online portal, you will also find two short videos in which children and adults share their views on a world without judgement.

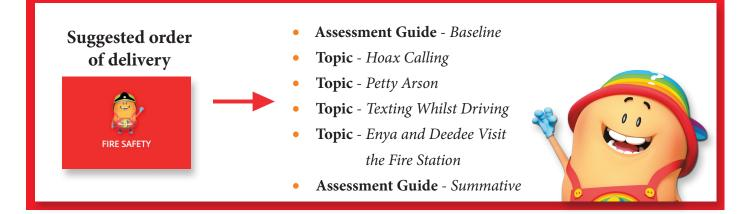
## Special Module - Fire Safety (5-11)

This additional module was created with Hertfordshire Fire Service, to help children identify potential dangers that could cause a fire or serious incident.

Throughout the topics, students will be able to follow fire safety rules and practise simple ways of staying safe and finding help.

The *Fire Service* module also offers a 10-minute fire safety documentary to help children understand the importance of being responsible, how their actions can affect others, and how to stay safe in the home and community.

Although this module is within the 5-8 portal, it is also suitable for older students.



#### Topics within this module



#### **Hoax Calling**

#### Suggested for Year 1/2

Hoax Calling looks at the risks of making a hoax call to the emergency services and how our actions can affect others.



#### **Petty Arson**

#### Suggested for Year 1/2

Petty Arson looks at the dangers of playing with lighters and the risk of causing fires.



#### **Texting Whilst Driving**

#### Suggested for Year 2/3

Texting Whilst Driving looks at the different types of actions that could distract a driver and how children can influence an adult's decision.



## **Enya and Deedee Visit the Fire Station** Suggested for Year 2/3 This video allows students to explore further how they can prevent fires and what they should do if a fire starts in their home.